

SECTION I SUMMARY GRAPHS

Comparison Groups

We have assigned the following comparison groups for the state of Texas.

For more targeted benchmarks, PCPS firms can access further reports at www.aicpa.org/pcps and other firms can consider purchasing results reports at http://map.pcps.org *.

All Texas	All respondents from the state of Texas	
Small Texas	Small firms (<\$500K in revenues) from the state of Texas	
Medium Texas	Medium firms (\$500K<\$1.5M in revenues) from the state of Texas	
Large Texas	Large firms (\$1.5M+ in revenues) from the state of Texas	

Caveats

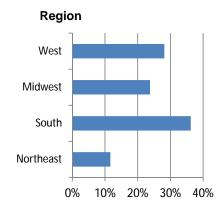
Graphs are automatically generated, and so may be stretched or condensed.

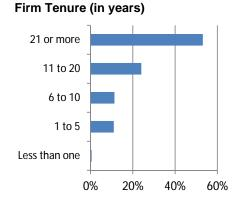
Contents By Page

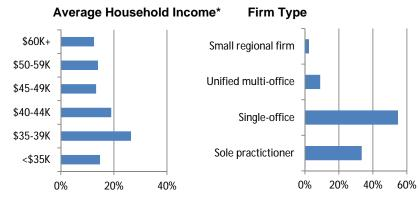
1. Introduction / Firmographics	4. Proportion of Fees by Service	7. New Hires, PTO and Benefits
2. Selected Financials	5. Professional Staff	
3. Expenses / Owner Income	6. Non-Professional Staff	

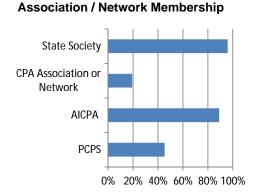
Firmographics -- National









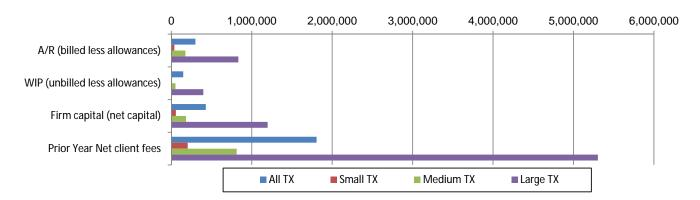


^{*}Census data obtained via zip code look up of firm address; used to estimate cost of living

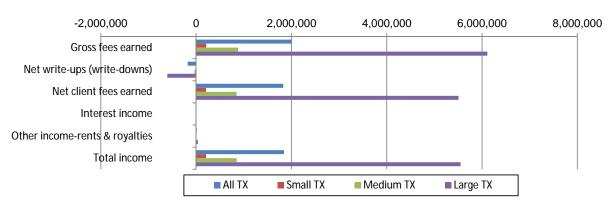
^{*}Visit http://map.pcps.org for information about additional reports with more comparison groups.

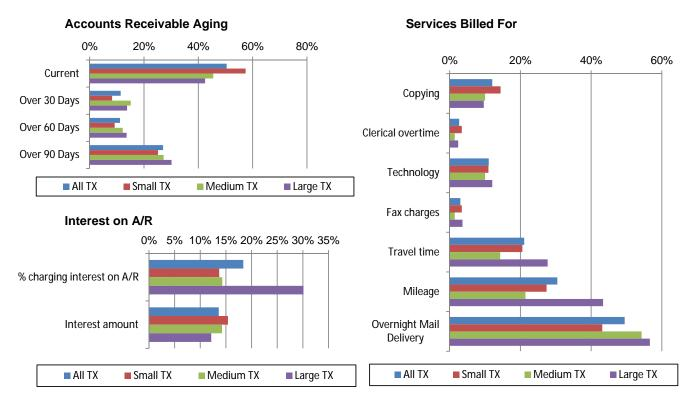


Selected Financials



Income

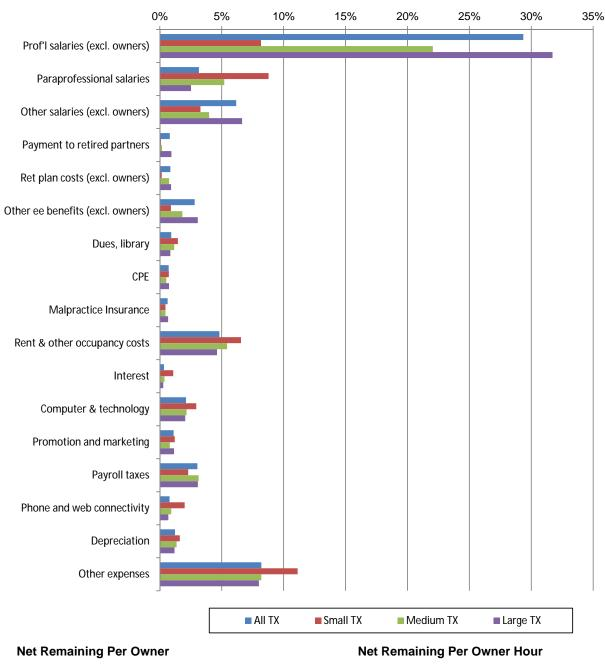




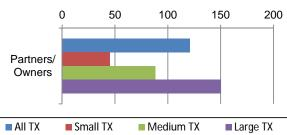


Expenses / Owner Income

Expenses (shown as % of net client fees)

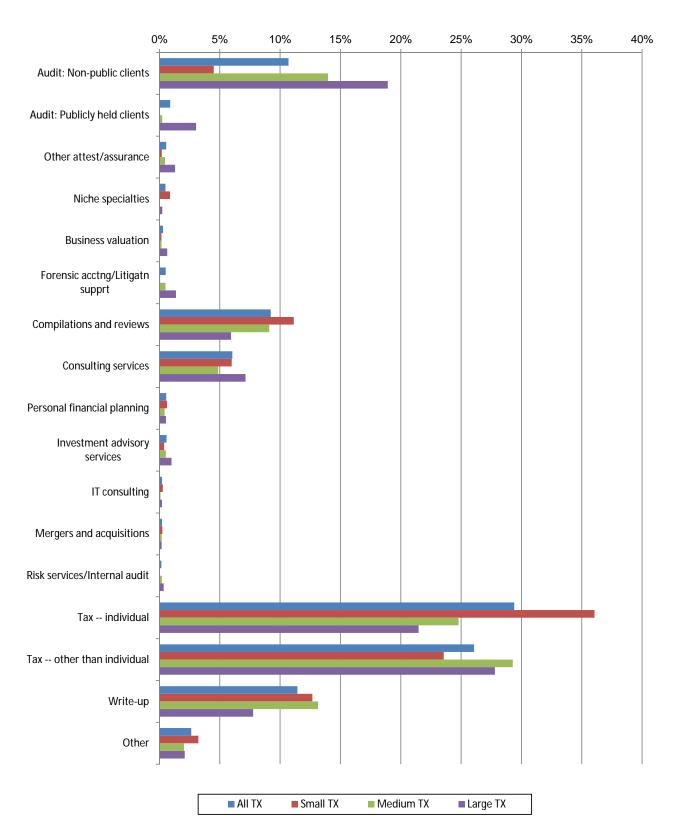


O 200,000 400,000 Partners/ Owners All TX Small TX Medium TX Large TX





Proportion of Fees by Service

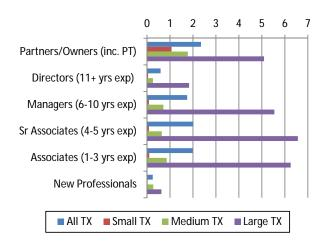




Professional Staff

Number of ...

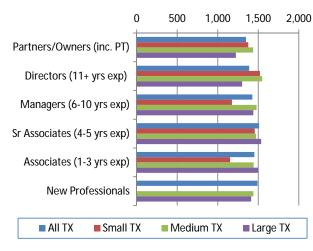
Compensated Hours

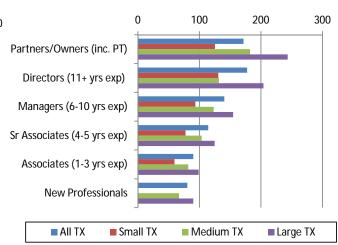




Chargeable Hours

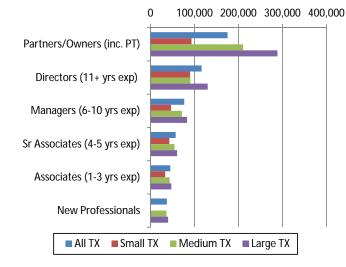
Billing Rate

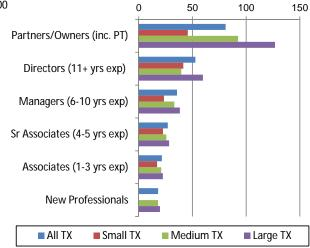




Annual Compensation

Compensation Per Hour



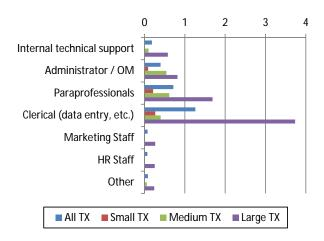


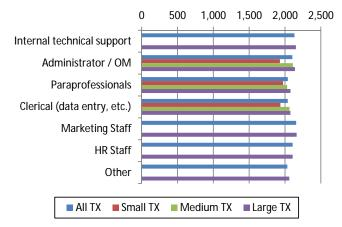


Non-Professional Staff

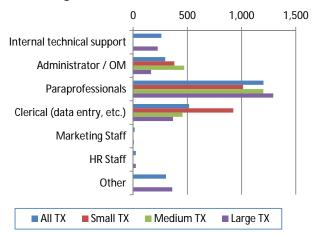
Number of ...

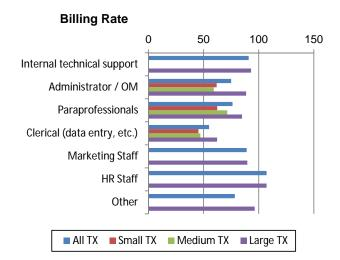
Compensated Hours



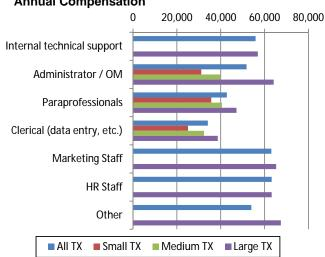


Chargeable Hours

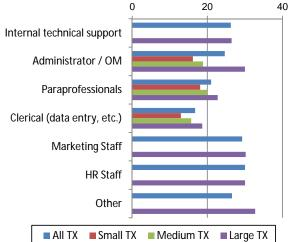




Annual Compensation



Compensation Per Hour



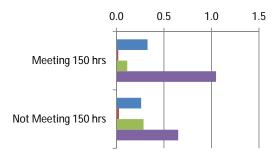


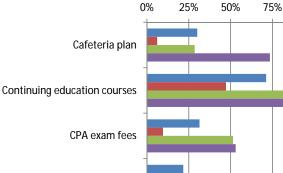
100%

New Hires, Paid Time Off and Benefits

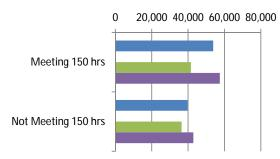
Number of New Hires

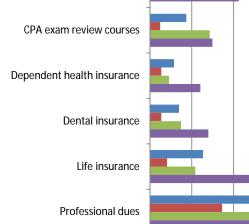
Benefits



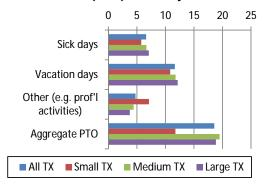


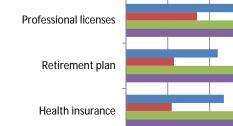
Salary New Hires





Paid Time Off (PTO) - # of Days





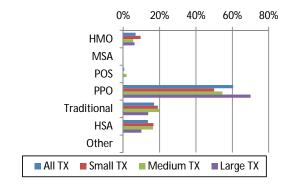
■ Small TX

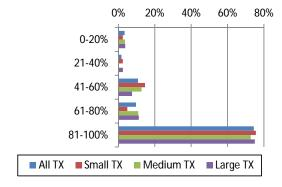
Health Insurance Type

% of Health Insurance Paid by Firm

■ Medium TX

■ Large TX





All TX